HOOKS & TOWEL RAILS

BTX-10-027

S.S. Hook

MOUNTING

Visible Screw Hook

FINISH

Satin Stainless Steel




BTX-10-034

S.S. Robe Hook

MOUNTING Concealed Fix

FINISH

Satin Stainless Steel



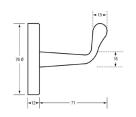
BTX-10-045

Heavy Duty Coat Hook

MOUNTING

Concealed Screw Fix

Satin Stainless Steel



BTX-10-028

S.S. Hook

MOUNTING

Visible Screw Hook

FINISH

Satin Stainless Steel



BTX-10-035

S.S. Double Robe Hook

MOUNTING



FINISH

Satin Stainless Steel



BTX-10-046

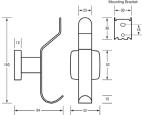
Coat Hook

MOUNTING

FINISH

Satin Stainless Steel





BTX-10-029

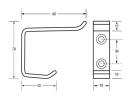
S.S. Hook

MOUNTING

Visible Screw Hook

FINISH

Satin Stainless Steel



BTX-10-036

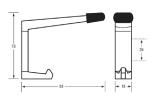
Die Cast Zinc Hook with Rubber Bumper

MOUNTING

Concealed Fix

FINISH

Satin Chrome Plate Finish



BTX-10-047

Collapsible Coat Hook

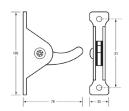
(12kg load capacity)

MOUNTING

Visible Screw Fix

FINISH

Satin Stainless Steel



Heavy Duty Single Towel Rail

SIZE 25mm dia, 914mm C to C (can be cut to size by others) FEATURES Stainless Steel Rail. Satin CP Brass Supports. MOUNTING Surface Mount Visible Fix

BTX-10-040 914mm C to C



Single Towel Rail

SIZE 19mm dia 914mm C to C (can be cut to size by others) FEATURES Stainless Steel Rail. Satin CP Brass Supports **MOUNTING** Concealed Fix

BTX-10-044 914mm C to C



VISIT **BRITEX.COM.AU** TO DOWNLOAD BIM FILES, CAD DRAWINGS AND THE MOST



