Wall Mounted Corner Basin



HBWC



Product Info:

- · Economical space saving basin
- Can be supplied with 1 or 2 tap holes
- 50mm blade upstand to rear walls
- Wall bracket & 40mm waste supplied
- Optional tapware (see Tapware: Section 11)

To order this item please advise:

 Tapware and tap hole details (if required)

Suggested Tapware:

(see Tapware Section: 11 for complete range of options)



TW-9201 Deluxe Timed Flow Pillar Tap



TW-9110 Euro Basin Mounted Sensor Tap



TW-9102 Timed Flow Pillar Tap



TW-MIX-01 Basin Mounted Flick Mixer - Fixed

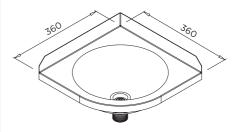
INSTALLATION NOTES

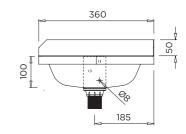
1) Fixture strength is ultimately determined by the load capacity of the supporting structure (noggins recommended for stud walls) and use of appropriate fixings. 2) Basin is secured to either adjacent wall - at the discretion of the installer - with a heavy duty wall bracket (supplied) that incorporates three fixing points (8mm dia.) and connects to waste outlet.

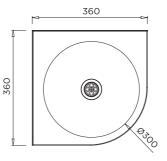
3) Trap and fixings (other than wall bracket) not supplied.

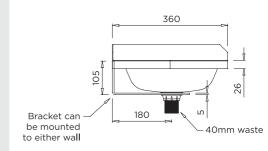


Due to ongoing research and our commitment to product development, details are subject to change without notice. Details accurate at time of print









Please refer to britex.com.au for the most current product information Allow +/- 5mm tolerance for dimensions and setouts shown in product literature