JANITORIAL UNIT



Scan QR code to view online





- Multipurpose space-saving fixture
- Integral hand basin and bucket sink
- 7L basin / 26L sink
- Grade 304 satin S.S.
- Hinged bucket grates x 2

- · Only one swivel tap required
- Adjustable support legs
- Secure access hatch
- Suits swivel basin mixer (optional)

about

The BRITEX Stainless Steel Janitorial Unit is a great space-saving fixture for cleaner's rooms that traditionally don't provide much floor space. The Janitorial Unit combines both a bucket sink with hinged grate and a generous sized hand wash basin. An optional swivel-style tap mounted at the front of the basin can be used for hand washing when over the basin and for bucket filling when adjusted to be over the sink area below. A fully welded construction ensures great overall strength and durability and a service panel at the front of the unit provides access to install/maintain plumbing connections. Supplied with adjustable legs, mounting bracket and waste outlet.



BRITEX S.S. Janitorial Unit - 495L x 500W x 890H O/A. Incorporates oval hand basin, access panel, bucket sink with stainless steel grates and swivel mixer TW-MIX-02 - Product Code CJU

*RED TEXT may denote a variable where one option only is to be selected, a nominal dimension that needs to be specified, or an optional feature that can be removed if not required. Please refer to the back of this page for additional specification details and options.

VISIT BRITEX.COM.AU TO DOWNLOAD BIM FILES, CAD DRAWINGS AND THE MOST CURRENT PRODUCT LITERATURE



MELBOURNE Britex Place, Mirra Crt Bundoora VIC 3083 t (03) 9466 9000 f (03) 9466 9044 SYDNEY
16 Northumberland Drv
Taren Point NSW 2229
t (02) 9531 2100
f (02) 9531 2800

PERTH
Unit 1/8 Principal Link
Malaga WA 6090
t (08) 9249 5464

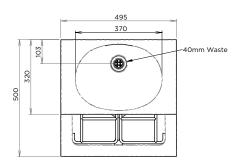
BRISBANE
19 Manilla St
East Brisbane QLD 4169
t (07) 3363 2400
f (07) 3363 2444

ADELAIDE
The Britex Group
SA State Office
t 1300 784 306

JANITORIAL UNIT

PRODUCT CODE

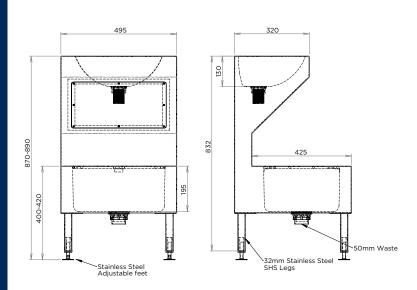


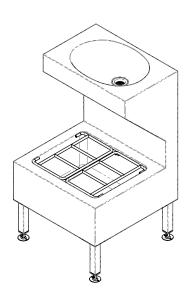


Suggested Tapware:
(see Tapware Section: 11 for complete range of options)

TW-MIX-02
Basin Mounted
Flick Mixer Swivel

MODEL CJU Plan





MODEL CJU Front Elevation and Side Elevation

MODEL CJU Isometric Drawing

When specifying this product please include:

- specifying guide
- Product Name and Code
- Product Dimensions
- Product Features
- Tapware details (if required)



- Left or right hand tap
- Splashback behind basin
- Swivel Mixer Tap TW-MIX-02: p 11.05

VISIT BRITEX.COM.AU TO DOWNLOAD BIM FILES, CAD DRAWINGS AND THE MOST CURRENT PRODUCT LITERATURE.

Last Revised 2020



