BRITEX CERAMIC ACCESSIBLE











- · Gloss white ceramic care suite
- Simple and stylish contemporary design
- Supplied with grey care toilet seat
- Supplied with ceramic dual flush cistern
- Designed to suit AS1428 for accessible compliance
- Suitable for P or S Trap Installation
- Rimless and ultra hygienic design
- Close coupled suite
- Gently rounded edges
- Suited to a wide range of applications



The Britex Ceramic Accessible Toilet Suite is an easy to install and versatile ceramic care option perfectly suited to a wide variety of applications. WELS Star rated and watermark certified, the gloss white ceramic pan and dual flush cistern is a classic addition to any bathroom with an ultra hygienic rimless bowl being particularly easy to keep clean, thus reducing cleaning times considerably. Suitable for P or S trap installation, this toilet is supplied with a compliant grey toilet seat and grey coloured dual flush buttons to suit AS1428 standard for accessibility. Key to the design are gently rounded corners giving the pan a seamless soft feel ideally suited but not limited to domestic, education and hospitality bathrooms.



BRITEX Ceramic Accessible Toilet Suite - 800L x 360W x 880Hmm O/A. Watermark and Wels certified. Complete with grey care toilet seat and ceramic dual flush cistern. Compliant to AS1428 - Product Code **BSW-ACTS**

*RED TEXT may denote a variable where one option only is to be selected, a nominal dimension that needs to be specified, or an optional feature that can be removed if not required. Please refer to the back of this page for additional specification details and options.

VISIT BRITEX.COM.AU TO DOWNLOAD BIM FILES, CAD DRAWINGS AND THE MOST CURRENT PRODUCT LITERATURE



MELBOURNE

Britex Place, Mirra Crt Bundoora VIC 3083 t (03) 9466 9000 f (03) 9466 9011 **SYDNEY**

16 Northumberland Drv Taren Point NSW 2229 t (02) 9531 2100 f (02) 9531 2800

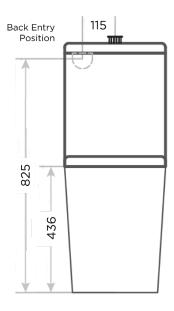
PERTH Unit 1/8 Principal Link Malaga WA 6090 t (08) 9249 5464 f (08) 9248 6893

BRISBANE 19 Manilla St East Brisbane QLD 4169 t (07) 3363 2400 f (07) 3363 2444 **ADELAIDE**

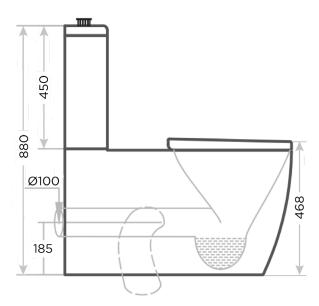
BRITEX CERAMIC ACCESSIBLE

PRODUCT CODE

BSW-ACTS

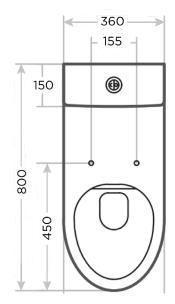


MODEL BSW-ACTS Rear Elevation



MODEL BSW-ACTS Side Elevation





MODEL BSW-ACTS Plan

When specifying this product please include:

- Product Name and Code
- Product **Dimensions**



VISIT **BRITEX.COM.AU** TO DOWNLOAD BIM FILES, CAD DRAWINGS AND THE MOST CURRENT PRODUCT LITERATURE



