MULTIPLE SHOWER BASES





- · Custom fabricated
- 1.2mm grade 304 satin stainless
- Optimum safety for public amenities
- · Will not break or chip
- · Optional security waste outlet
- Integral channel drain
- Easy to clean internal radius corners
- Fully welded, seamless construction
- · Suits correction centres, pavilions and public amenities



BRITEX Stainless Steel Multiple Shower Bases are custom manufactured from 1.2mm grade 304 satin finish stainless steel. They are available in multiple cubicle configuration, or as one large shower tray, both sharing a common rear gutter. Multiple shower bases can be supplied with either a left or right hand waste outlet. A security waste that is suicide and contraband proof can be supplied for corrections projects.



BRITEX S.S. Multiple Shower Base - XXXXL x XXXW O/A. Grade 304 stainless steel. Unit to incorporate X No. of shower cubicles and integral channel drain, supplied complete with left/right hand waste outlet -Product Code BSBM

*RED TEXT may denote a variable where one option only is to be selected, a nominal dimension that needs to be specified, or an optional feature that can be removed if not required. Please refer to the back of this page for additional specification details and options.

VISIT BRITEX.COM.AU TO DOWNLOAD BIM FILES, CAD DRAWINGS AND THE MOST CURRENT PRODUCT LITERATURE



MELBOURNE

16 Northumberland Drv Taren Point NSW 2229 t (02) 9531 2100 f (02) 9531 2800 Britex Place, Mirra Crt Bundoora VIC 3083 t (03) 9466 9000 f (03) 9466 9044

SYDNEY

Unit 1/8 Principal Link Malaga WA 6090 t (08) 9249 5464 f (08) 9248 6893

BRISBANE

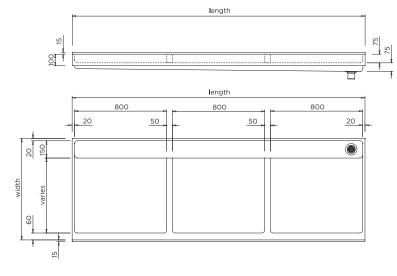
ADELAIDE 19 Manilla St East Brisbane QLD 4169 t (07) 3363 2400 f (07) 3363 2444

MULTIPLE SHOWER BASES

PRODUCT CODE

BSBM-MC

Multiple Cubicle Tray



width as req.


20
150
varies

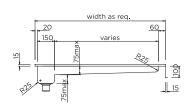
9
9
155
155

MODEL BSBM-MC Plan and Front Elevation

MODEL BSBM-MC Side Elevation







MODEL BSBM-C Plan and Front Elevation

MODEL BSBM-C Side Elevation

When specifying this product please include:

- specifying guide
- Product Name and Code
- Product Features
- Product Dimensions
- · No. of Cubicles
- Waste Outlet position left or right



- Security waste suicide and contraband proof
- Waste position left or right
- Grade 316 S.S.
- Common Tray or Shower Cubicle design

VISIT BRITEX.COM.AU TO DOWNLOAD BIM FILES, CAD DRAWINGS AND THE MOST CURRENT PRODUCT LITERATURE





