

## **BSB**

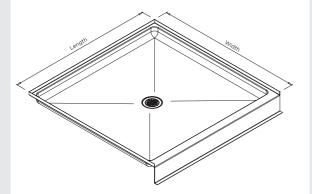


## To order this item please advise:

- · Dimensions L x W
- Waste type: standard or security
- · Waste position: centre or custom

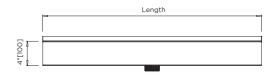
## Product Info:

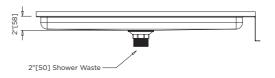
- Standard and custom sizes available
- Made from grade 304 stainless
- · Seamless, hygienic design
- Standard 50mm shower waste supplied
- Optional security (anti-ligature) waste outlet
- · Optional custom waste position

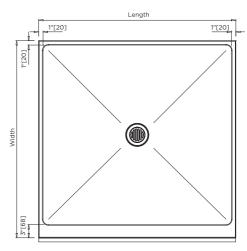


## **INSTALLATION NOTES**

1) Ensure access is available below shower base to connect 50mm waste to trap. 2) Alternatively the waste may drop into a (≈ 65mm) sewer pipe riser with pre-existing trap below. 3) A pliable mortar bed (slurry) is recommended to support shower tray and prevent flexing. 4) Tile edges are supplied to three sides as standard for securing to adjacent walls and sheeting over. 5) Tile edge details can be customised where requested. 6) Front skirt is supplied standard but can be supplied without by request if unit is being recessed into floor.









Due to ongoing research and our commitment to product development, details are subject to change without notice. Details accurate at time of print