ELSA ARM REST





- Assist with transfer on and off the toilets
- Assist with falls preventionErgonomic, non-slip arm rests in
- contrasting colour for safety & comfort
- Made from Durable & Reliable Stainless
- Arms fold up independently of each other
- No wall mounting required, easily installed/retrofitted to most toilet pans or suites in the market
- Leg supports for maximum safety
- Removable Toilet Roll Holder
- Total weight load capacity of 150kgs



The convenience of the Britex Elsa Arm Rest makes it an ideal comfort and safety accessory in future proofing your independent living or assisted living bathroom, whether for temporary requirements or longer term use. The Elsa Arm Rest features foldable arms that can be manoeuvred independently of each other to suit user and space requirements and are padded in a contrasting colour to aide in visibility and provide a non slip grip. The toilet roll holder may be installed on the left or right arm rest. An ideal solution for domestic, public or commercial bathrooms, the unit can be easily retrofitted to most toilet pans or suites in the market.



BRITEX Stainless Steel Flush Elsa Arm Rest - Complete with padded non-slip grip arm pads and leg supports - Product Code AR-100

*RED TEXT may denote a variable where one option only is to be selected, a nominal dimension that needs to be specified, or an optional feature that can be removed if not required. Please refer to the back of this page for additional specification details and options.

VISIT BRITEX.COM.AU TO DOWNLOAD BIM FILES, CAD DRAWINGS AND THE MOST CURRENT PRODUCT LITERATURE.



MELBOURNE Britex Place, Mirra Crt Bundoora VIC 3083 t (03) 9466 9000 e vic@britex.com.au

SYDNEY 16 Northumberland Drv Taren Point NSW 2229 t (02) 9531 2100 e nsw@britex.com.au PERTH Unit 1/8 Principal Link Malaga WA 6090 t (08) 9249 5464 e wa@britex.com.au BRISBANE 19 Manilla St East Brisbane QLD 4169 t (07) 3363 2400 e gld@britex.com.au

ADELAIDE The Britex Group SA State Office t 1300 764 744 e sa@britex.com.au

britex.com.au | info@britex.com.au | A.B.N 83 004 309 737

#AR-100 / ELSA CARE ARM REST

ELSA ARM REST

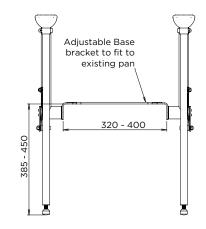
PRODUCT CODE

INSTALLATION GUIDE

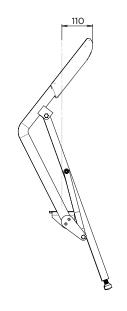
- Adjustability to enable a secure fit/installation on most WC's with installment base width range of 300mm to 420mm and mounting hole range from 86mm to 256mm over centre.
- 2. Easy assembly and retrofit installation, not requiring any re-work or re-enforcement of walls as per most grab bars.
- 3. Single installation inclusive of both Arm Rests vs. potential multiple installations if more than one grab bar is required around the toilet.

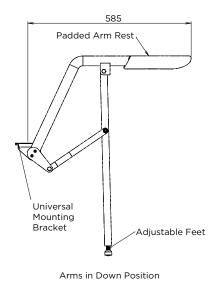
Maintenance:

- For precaution, installation bolts are recommended to be checked quarterly and if required, tightened.
- Elsa Arms Rests to be wiped clean with warm, soapy water.



MODEL AR-100 Plan View





MODEL AR-100 Arms in Down Position

Specifying guide When specifying this product please include: • Product Name and Code

MODEL AR-100 Arms in Up Position

VISIT BRITEX.COM.AU TO DOWNLOAD BIM FILES, CAD DRAWINGS AND THE MOST CURRENT PRODUCT LITERATURE.

Last Revised June 201



Due to ongoing research and our commitment to product development, details are subject to change without notice. Details accurate at time of print. Please refer to britex.com.au for the most current product information. Allow +/- 5mm tolerance for dimensions and setouts shown in product literature.

Quality SO 9001